

Piezo · Nano · Positioning



Technical Progress with Ultrasonic Piezomotors



they generate high holding forces even when no electrical power is applied, they run extremely quiet and operate at ambient temperatures between -20 °C and +50 °C.

Continued on page 2

Leica Geosystems AG benefits from PILine® ultrasonic motors employed in their new est g eneration of surv eying instruments for g eodesy. The requirements for the drive of the new "Leica TS30" total station were, amongst others, higher speeds, shorter positioning times and a very high positioning accuracy when moving the measuring optics.

These requirements were exceeded by far through the employment of PILine® ultrasonic motors. PI's U-164 piezomotor w as c hosen for the vertical as well as the horiz ontal movement of the measuring optics. Rotations are produced by two such motors which are preloaded against a pivot mounted friction ring doubling as a brak e when at rest. In operation, the ceramic piezomotors

oscillate with ultrasonic frequencies. Generating a feed motion of the friction ring. This principle of operation provides unrivalled speeds of >180 °/sec and high accelerations of up to 360 °/s ² and an angular measuring accuracy of 0.5 ". The drive also impro ves starting and stopping behavior and reduces power consumption. The maintenance-free motors are self locking, i.e.

Contents	Page
Technical Progress with Ultrasonic Piezomotors	1, 2
S-340 Tip/Tilt Mirror Platform with New Sensors	2
Rotation Stage with 720 °/s is onlo 15 mm High: PlLine® Technology Makes it Possible	у 3
Advanced Piezo Control – New Control Concept for Faster Settling	3
PI nano™ Precision Postioning Systems for Microscopy	4
Increased DataThroughput with Real-Time Operating System Upgrade	n 5
Medical Engineering News: Driven by Piezo	6
Faster Switching with New PICMA Actuators and Amplifiers	A® 7
Miniature Positioner with NEXACT® Stepping Drive	8



The cross-section of the total station shows the limited installation space available for the drives (Photo: Leica Geosystems AG, Switzerland)

As the abo ve example illustrates, ultrasonic piezomotors continuously expand into new fields of application. Given their great flexibility,

it is hard to predict which application will benefit next from these no vel drive systems.

More Precise than Ever: S-340 Tip/Tilt Mirror Platform with New Sensors

The large S-340 piezo tip/tilt mirror for optics with diameters of up to 100 mm (4 inch) is now equipped with high-resolution strain gauge sensors. The S-340 thus achieves a resolution of 20 nrad at angles of 2 mrad about both orthogonal axes. The resonant frequency for a mir ror 50 mm in diameter is 900 Hz.

The S-340 can be operated by the new, low-cost E-616 controller. Together, they form a compact, high-performance solution for

beam control and image stabilization as employed in astronomy, laser machining or optical metrology, for example.




S-340 tip/tilt mirror for optical deflection angles to 4 mrad

Fast. Compact & Energy **Efficient**

OEM Ultrasonic Piezo Motors

U-164 ultrasonic piezo motors are particularly compact, reliable and maintenance-free dri ves which are self-locking when at rest and intrinsically non-magnetic and vacuum-compatible. In the application, they provide as yet unri valled speeds and accelerations while offering a high positioning resolution and low power consumption.

With its PILine® series PI offers a broad range of positioning systems with piezo ultrasonic motors: From simple motor s to fully integrated custom solutions.



The rotations are produced by two U-164 ultrasonic motors that are preloaded against a friction ring. (Photo: Leica Geosystems AG/ Physik Instrumente (PI))




Rotation Stage with 720 % is only 15 mm High: PILine® Technology Makes it Possible

The M-660 PILine® ultra-low-profile rotation stage opens up new possibilities in fast positioning, from microscopy or biotechnology to test systems of mass storage. The stage achieves a speed of up to 120 RPM. The integrated U-164 PILine® linear motors provide a torque of 0.3 Nm and the stage is designed for a maximum load of 1 kg. These ultrasonic piezo motors transfer force to a ceramic friction ring mounted on the moving platform and they are selflocking when at rest. An integrated optical encoder pro vides position feedback with 40 µm resolution.

M-660 in figures:

- Ultra-low profile, 15 mm high, 35 mm Ø aperture
- Maximum speed 720 °/s, direct Encoder, 40 µrad resolution
- Self-locking: Ceramic direct drive provides significantly higher positional stability than classic motors
- Compact combinations with translation stages possible



Advanced Piezo Control - New Control Concept for Faster Settling

Digital technology opens up opportunities for improving performance in control engineering which are not available with conventional analog technology. These advantages lie mainly in the improved precision and the dynamic properties, and also the ease of operation of PI's positioning.

E-712 modular digital controller for nanopositioning systems with up to 6 axes

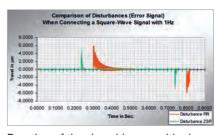
In addition to digital controllers based on PID parameters, an alternative control concept is available for the E-712 modular controller for nanopositioning systems: Advanced Piezo Control. The underlying principle is a state controller based on a model of the positioning system. Advanced Piez o Control acti vely dampens the resonant frequency . This is in contrast to con ventional PID controllers with notch filter where the mec hanical resonance is cut out of the excitation spectrum. The benefits are faster settling times and lower sensiti vity with respect to external disturbances.

Order information:

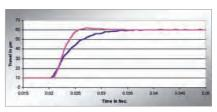
E-712.U1

Firmware extension Advanced Piezo Control control option

Advanced Piezo Control is also available for the E-753 single-channel controller. Ask your PI sales office.



Reaction of the closed-loop positioning system to an interference.
When Advanced Piezo Control is used (green line) the resonance is not even excited by the external disturbance



Settling behavior of a system with optimized PID parameters (blue) and Advanced Piezo Control (pink)

PI nano™ Precision Positioning Systems for Microscopy

The new PI nano™ positioning system from PI was specifically designed for applications in optical microscopy.

The core component of the PI nano™ is an XY or XYZ piez o nanopositioning stage with a low profile of only 20 mm and a large central aperture for transmitted-light microscopy. The stage is equipped with long-life PILine® piezo actuators and provides travel ranges of 200 µm with nanometer positioning resolution. It comes with a matched piezo controller featuring a 24-bit interface (USB, Ethernet and RS-232) and a high-bandwidth analog interface. The contoller is suppor ted by all major image acquisition sof tware packages.

An optional, manual XY stage for coarse sample positioning can be equipped with stepper motor drives if required. The preloaded XY stage can be mounted directly onto the microscope and it pro vides the stiffness required to carry a highly dynamic piez o nanopositioning system.



Due to their low profile, PI nano $^{\text{\tiny TM}}$ piezo stages can easily be integrated into existing microscope setups



Scanning microscopy methods such as single molecule fluorescence microscopy provide high lateral positioning resolution even below the limitations of the numerical aper ture. They require correspondingly precise sample positioning with resolutions in the range of a few nanometers. The PI nano™ system is designed so that its performance data and range of functions cor respond exactly to these requirements.

■ Piezo-based XY/XYZ nanpositioning system with 200 µm travel for planar scanning and vertical focusing/z-stack acquisition

- Optional 25 x 25 mm coarsepositioning stage with manual or stepper motor drives, preloaded for high stability
- Nanopositioning system with large aperture and 20 mm low profile for easy integration into the microscope
- Mechanical compatibility with inverted microscopes from Zeiss, Nikon, Leica, Olympus
- Accessories and sample holders
- Powerful controller with USB and Ethernet Interface, and extensive software support



The P-545 piezo stage provides 200 µm travel per axis with sub-nanometer resolution. PI nano™ features a larger aperture for 1x3 " slides.



PI nano™ series comprising E-545 controller, P-545 piezo system and M-545 manual stage



Increased Data Throughput with Real-Time Operating System Upgrade



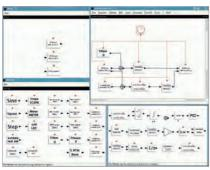
the system to be operated as a black-box via TCP/IP from a Windows computer.

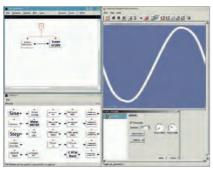
- The system can be installed on a PC or booted directly as a live version from the data carrier.
- A free demo version with restricted functionality is available.

Order information:

E-712.U3 real-time operating system upgrade for host PC

The upgrade is currently available for the E-712 digital piezo controller with PIO interface.





The use of real-time operating systems on the host PC eliminates delays in the communication with other system components, e.g. a vision system, providing deterministic temporal behavior at high clock rates.

PI offers a real-time module as an upgrade for the host PC.The module is based on Knoppix -Linux in conjunction with a pre-configured Linux real-time extension (R TAI). Communication with the real-time system is based on a library which is 100 % compatible with all other PI GCS (General Command S et) libraries. All PI GCS host sof tware available for Linux can be run on this system. The real-time system running in the real-time k ernel

can be used to integrate PI control interfaces and additional data acquisition boards. Open functions to implement customer specific control algorithms are provided. Data such as positions and voltages are recorded in real-time and pre-defined data tables are output in real-time.

- User-programmable, real-time functions in C/C++, MATLAB/ SIMULINK and SCILAB.
- Included PI GCS server allows

M-810.0A

Mini-Hexapod with Larger Aperture and Space-Saving Connection

In addition to the standard M-810.00 miniature hexapod, PI now offers a modified version with cable exit in the direction of the Z-axis. The new model also provides a larger free aperture of 59 mm Ø.



Medical Engineering News: Driven by Piezo



The continuing miniat urization in medical engineer ing places ev er increasing demands on the components. Piezo drives are the solution for many motion control applications; the piezo effect efficiently generates fast and precise motion while requiring very little space.

Efficient Aerosol Generation with Piezo Elements

The treatment of respiratory diseases often in volves medications being administered directly with atomizers. One method of atomization is to generate very fine droplets with the aid of ultrasonic piezo ceramics.

Specially shaped piezo disks excite a stainless steel diaphragm with several thousand holes to execute ultrasonic oscillations at more than 100 kiloher tz: this produces particularly homogenous aerosols, allowing the medications to be dosed accurately and administered in a more targeted way.



An annular piezo disk serves as an ultrasonic transducer to produce the aerosol in the atomizer head of the eFlow® rapid Electronic Nebulizer series. (source: Pari Pharma GmbH)



Custom piezo disks precisely dose liquids and gases in the ThinXXS micropump. (source: thinXXS Microtechnology AG)

Piezo elements from PI Ceramic. The broad spectrum of standard products is supplemented by custom engineered products, with the shortest-possible time-to-market

Moreover, the piez o tec hnology reduces the time required to atomize medications by up to 50 % compared to conventional systems increasing the quality of life for patients with chronic diseases.

Piezo ceramics meet the special hygiene requirements in medical engineering; the aerosol generators can be sterilize d at high temperatures, even in autoclaves. The ultrasonic operation is soundless for humans, and the low power consumption of the piez o components allows battery operation.


Piezoelectric Drives in Microfluidics

Piezo-driven microdispenser s, i.e. micropumps and microvalves, can dose minute volumes down to the microliter range with very high accuracy. Disk-shaped piezo elements mounted directly onto a metal microdiaphragm provide the highly dy namic drive for precision miniature liquid or g as pumps. Due to the separation of dri ve and medium through the diaphragm, interference with the pumped media is completely avoided.

Lab-on-a-chip applications are made possible by the minute dimensions.



Faster Switching with New PICMA® Actuators and Amplifiers



The new, protected actuators can be mounted by clamping or bonding; solder pins are provided at the bottom of the casing for electrical connection.

A white paper on the most recent lifetime testing results of PICMA® multilayer piez o actuator s is now available in printed form and as PDF at www.pi.ws/picma.

Piezo actuators are driven with large currents when highly dynamic operation is required in applications where response times as shor t as 50 µs are necessary, such as fast valve switching, microstructure analysis and material testing. F or these applications currents up to 20 Amps may be needed and the new PICMA® multilayer piezo actuators can handle them with a patented external electrode structure. The new electrodes will be available on the complete PICMA® family of actuators in the near future.

E-618: 3.2 kW Peak Power for New Piezo Amplifier

The E-618 high power amplifier is now available for ultra-high dynamics operation of the new PICMA® piezo actuators. It can output and sink a peak current of 20 A in the voltage range between –30 and +130 V. The high bandwidth of >1 5 kHz mak es it possible to exploit the dynamics of the PICMA® actuators. This type of performance is required in active vibration cancellation and fast valve actuation applications.

The E-618 comes with a temperature sensor input to shut down the amplifier when the maximum allowed temperature of the piezo ceramics has been exceeded. This is a valuable safety feature given the extremely high power output.

The E-618 is available in several openloop and closed-loop versions with analog and digital interfaces.

PICMA® Actuators in Extreme Environments

PICMA® multilayer piezo actuators are designed for maximum reliability even in adverse conditions (see also new test results on www.pi.ws/picma).

For applications with permanently increased humidity or water spray, additional protection is now available with a stainless steel casing. The casing is hermetically sealed and filled with an inert gas.

The external dimensions for a 5 x 5 x 18 mm piez o ceramic are a mere 22.7 mm in height and 1 1.2 mm in diameter.

Recently granted PICMA® patents:

German patent no. 102005015405 German patent no. 102007011652



E-618.10G High-power piezo amplifier: Single-channel, 9.5" version



Two PICMA® piezo actuator versions $(5 \times 5 \times 18 \text{ mm ceramic type})$: Conventional multilayer actuator and actuator with a hermetically sealed stainless steel casing



Miniature Positioner with NEXACT® Stepping Drive

20 Nanometer Encoder Resolution over 20 mm Travel Range – All Down to the Drive!

The extremely compact N-661 stage is entering the race with dream dimensions – a footprint of 50 x 70 mm and a very low profile of only 15 mm. Its travel range is 20 mm, the maximum speed 1 0 mm/s. The position is controlled by a direct measuring encoder with 20 nanometer resolution.



The N-661 miniature translation stage comprises a PiezoWalk® linear drive in combination with a high-resolution linear encoder.

NEXACT® piezo stepping drives replace conventional stepper motors or DC servo-motors.

And not without reason:

- NEXACT® drives securely clamp the stage when the target position has been reached. The drive does not even need to be powered to maintain a position, avoiding heat generation and servo dither / micro-step dither
- NEXACT® is two drives in one: In addition to the variable-size step mode, an analog mode is available to provide highdynamic, continuous motion with nanometer resolution
- The drive is intrinsically vacuum compatible, nonmagnetic and unaffected by magnetic fields

Tradeshows 2010

Dec, 5 – 9	ASCB Annual Meeting	San Diego (CA), USA	Booth 909
Jan, 23 – 24	Biomedical Optics (BIOS)	San Francisco (CA), USA	
Jan, 26 – 28	Photonics West	San Francisco (CA), USA	Booth 917
Feb, 9 – 11	ATX West (MD&M West)	Anaheim (CA), USA	Booth 4160
Feb, 20 – 24	BioPhysical Society	San Francisco (CA), USA	

Publisher:

Physik Instrumente (PI) GmbH & Co. KG Auf der Römerstrasse 1 D-76228 Karlsruhe

Tel. +49 721 4846-0 · Fax +49 721 4846-100 info@pi.ws

Reprint only with permission and citation of source.

Editor: Dr. Karl Spanner
Editorial Staff: Steffen Arnold,
Stefan Vorndran, Sandra Ebler
Creation & Design:
Regelmann Kommunikation, Pforzheim
Production: Systemedia, Pforzheim

USA

PI (Physik Instrumente) L.P. 16 Albert St.

Auburn, MA 01501 Tel. +1 (508) 832 3456 Fax +1 (508) 832 0506

5420 Trabuco Rd., Suite 100 Irvine, CA 92620 Tel. +1 (949) 679 9191 Fax +1 (949) 679 9292 info@pi-usa.us www.pi-usa.us

JAPAN

PI Japan Co., Ltd.

2-38-5 Akebono-cho, Tachikawa-shi, Tokyo 190-0012 Japan Tel. +81 (42) 526 7300 Fax +81 (42) 526 7301

Hanahara Dai-Ni Bldg. #703 4-11-27 Nishinakajima, Yodogawa-ku, Osaka-shi Osaka 532-0011 Japan Tel. +81 (6) 6304 5605 Fax +81 (6) 6304 5606 info@pi-japan.jp www.pi-japan.jp

UK & IRELAND

PI (Physik Instrumente) Ltd.
Trent House, University Way,
Cranfield Technology Park,
Cranfield, Bedford MK43 OAN
Tel. +44 (1234) 756 360
Fax +44 (1234) 756 369
uk@pi.ws
www.physikinstrumente.co.uk

, , , ,

Physik Instrumente (PI) S. r. I. Via G. Marconi, 28 I-20091 Bresso (MI) Tel. +39 (02) 665 011 01 Fax +39 (02) 873 859 16 info@pionline.it www.pionline.it

FRANCE

PI France S.A.S. 32 rue Delizy F-93694 Pantin Cedex Tel. +33 (1) 57 14 07 10 Fax +33 (1) 41 71 18 98 info@pi-france.fr www.pi-france.fr

CHINA

Physik Instrumente (PI Shanghai) Co., Ltd.

(PI Shanghai) Co., Ltd.
Building No. 7-301
Longdong Avenue 3000
201203 Shanghai, China
Tel. +86 (21) 687 900 08
Fax +86 (21) 687 900 98
info@pi-china.cn
www.pi-china.cn